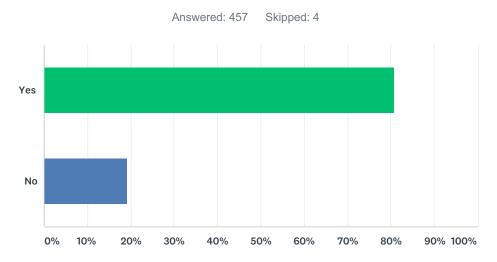
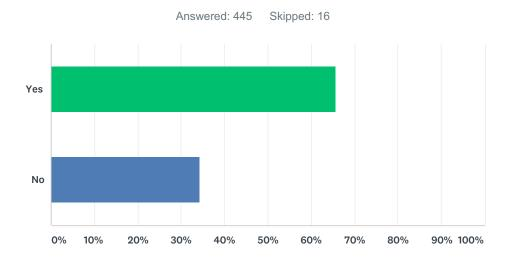
### Q1 Should we be encouraging larger businesses to relocate to Camelford (eg supermarkets, larger employers)



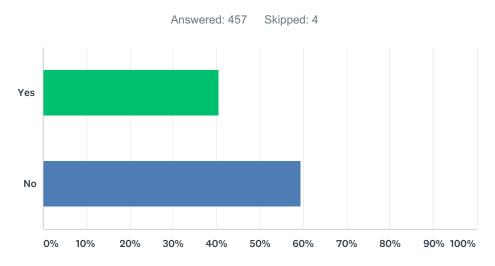
ANSWER CHOICES	RESPONSES	
Yes	80.74%	369
No	19.26%	88
TOTAL		457

# Q2 "Live/work (I/W)" units are units of living accommodation with workshop/office space included. Do you feel Camelford would benefit from life/work units?



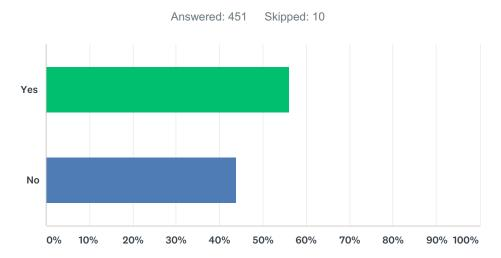
ANSWER CHOICES	RESPONSES	
Yes	65.62%	292
No	34.38%	153
TOTAL		445

Q3 In order to market Camelford as a Tourist destination, we are considering approving the addition of an electric tourist bus that will take residents and visitors to places nearby such as Roughtor and Trebarwith Strand in an effort to make the most of our natural assets. Is this something you would use?



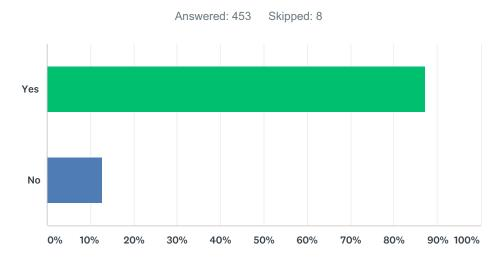
ANSWER CHOICES	RESPONSES	
Yes	40.48%	185
No	59.52%	272
TOTAL		457

#### Q4 Do you think Camelford needs a Tourist Information Centre?



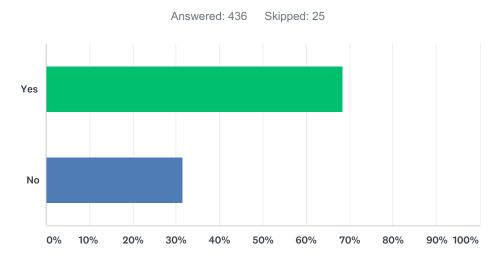
ANSWER CHOICES	RESPONSES	
Yes	56.10%	253
No	43.90%	198
TOTAL		451

### Q5 Should new developments/houses be built to incorporate renewable energy in their design (eg solar panels, air source heating?)



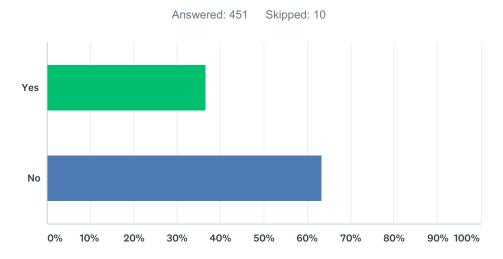
ANSWER CHOICES	RESPONSES	
Yes	87.20%	395
No	12.80%	58
TOTAL		453

## Q6 Should a community owned organisation generate renewable energy to provide power for the Parish?



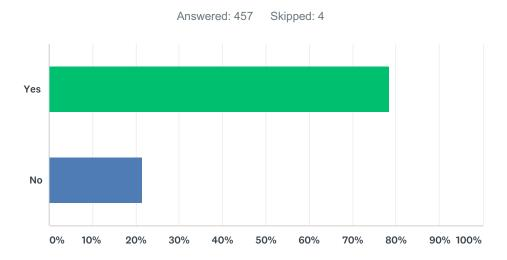
ANSWER CHOICES	RESPONSES	
Yes	68.35%	298
No	31.65%	138
TOTAL		436

#### Q7 Do you think Camelford needs more public car parking facilities?



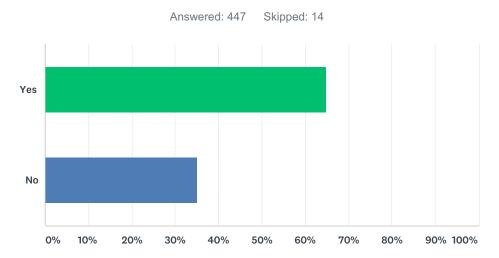
ANSWER CHOICES	RESPONSES	
Yes	36.59%	165
No	63.41%	286
TOTAL		451

### Q8 Do you have enough parking for all your household vehicles by your house?



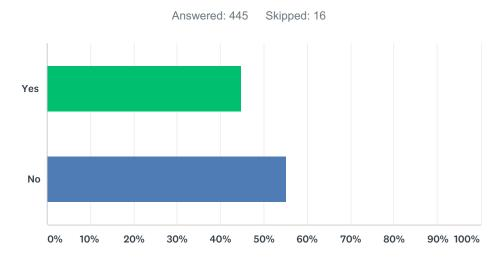
ANSWER CHOICES	RESPONSES	
Yes	78.56%	359
No	21.44%	98
TOTAL		457

#### Q9 Would you like to see a secure cycle rack/parking within the Parish?



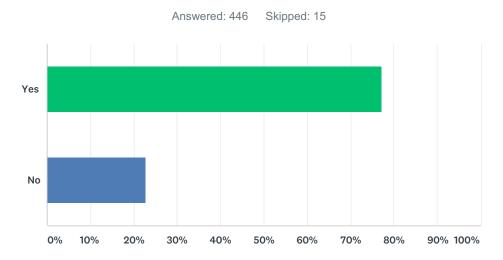
ANSWER CHOICES	RESPONSES	
Yes	64.88%	290
No	35.12%	157
TOTAL		447

### Q10 Do you think Camelford needs more cycle paths?



ANSWER CHOICES	RESPONSES	
Yes	44.72%	199
No	55.28%	246
TOTAL		445

### Q11 Would you like to see more evening entertainment opportunities for all age groups?



ANSWER CHOICES	RESPONSES	
Yes	77.13%	344
No	22.87%	102
TOTAL		446

#### Neighbourhood Development Plan

### Q12 Do you have any further comments?

Answered: 231 Skipped: 230